

# **BLADE FUSES**

### MINI® Smart Glow



### **Specifications**

Smart Glow fuses are innovative automotive style fuses (ATO, MINI, and MAXI) that feature an indicator light that glows when the fuse is blown, saving time to troubleshoot an open circuit.

Voltage Rating Sample Part 14 Vdc

0MIN010.VPGL0

# MINI® Fast-Acting (I) ROHS (P)



### **Specifications**

The MINI® Fuse, with its miniature design patented by Littelfuse, meets the need for more circuits to be protected while utilizing less space.

32 Vdc

OMINO20 V

Voltage Rating Sample Part

littelfuse.com/mini

MINI Fuses are available in packaged and bulk configurations. See 297 series on web.

### Fuses Rated 58 V Low Profile MINI®





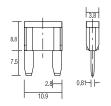
### **Specifications**

The low profile MINI has similar performance as the standard mini fuse. The lower overall height allows for more space and weight savings.

Voltage Rating 58 Vdc Sample Part LMIN010.V

littelfuse.com/lmin

#### MINI dimensions in mm



Low Profile MINI dimensions in mm (inches)





## ATO® Smart Glow



### **Specifications**

Smart Glow fuses are innovative automotive style fuses (ATO, MINI, and MAXI) that feature indicator light that glows when the fuse is blown, saving time to troubleshoot an open circuit.

Voltage Rating Sample Part 14 Vdc 0ATO010.VPGLO

ATO Fuses are available in packaged and bulk configurations. See 287 series on web.

# ATO® Fast-Acting





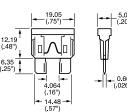
### **Specifications**

The ATO® Fuse was designed and patented by Littelfuse in 1976 and set the standard for automotive circuit protection. It features industry standard color coding to indicate amperage rating.

Voltage Rating 32 Vac/dc Sample Part 0ATO020.V

littelfuse.com/ato

# ATO dimensions in mm (inches)



CURRENT RATING	HOUSING COLOR
1 A	
2 A	
3 A	
4 A	
5 A	
7.5 A	
10 A	
15 A	
20 A	
25 A	
30 A	
40 A	

ATO® / MINI® Color Key

Note: MINI not available in 1 A or 40 A.

### MAXI™ Smart Glow



### **Specifications**

Smart Glow fuses are innovative automotive style fuses (ATO, MINI, and MAXI) that feature an indicator light that glows when the fuse is blown, saving time to troubleshoot an open circuit.

Voltage Rating Sample Part 14 Vdc

art 0MAX030.XPGL0

### MAXI™ Slo-Blo

RoHS



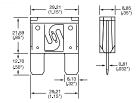
### **Specifications**

Designed and patented by Littelfuse, the MAXI™ Fuse is ideal for motor powered applications which have large inrush currents.

Voltage Rating 32 Vdc Sample Part 0MAX030.X

littelfuse.com/maxi

### MAXI dimensions in mm (inches)



### MAXI™ Color Key

CURRENT RATING	HOUSING COLOR
20 A	
25 A	
30 A	
35 A	
40 A	
50 A	
60 A	
70 A	
80 A	

 ${\sf MAXI}\ {\sf Fuses}\ {\sf are}\ {\sf available}\ {\sf in}\ {\sf packaged}\ {\sf and}\ {\sf bulk}\ {\sf configurations}.\ {\sf See}\ {\sf 299}\ {\sf series}\ {\sf on}\ {\sf web}.$